
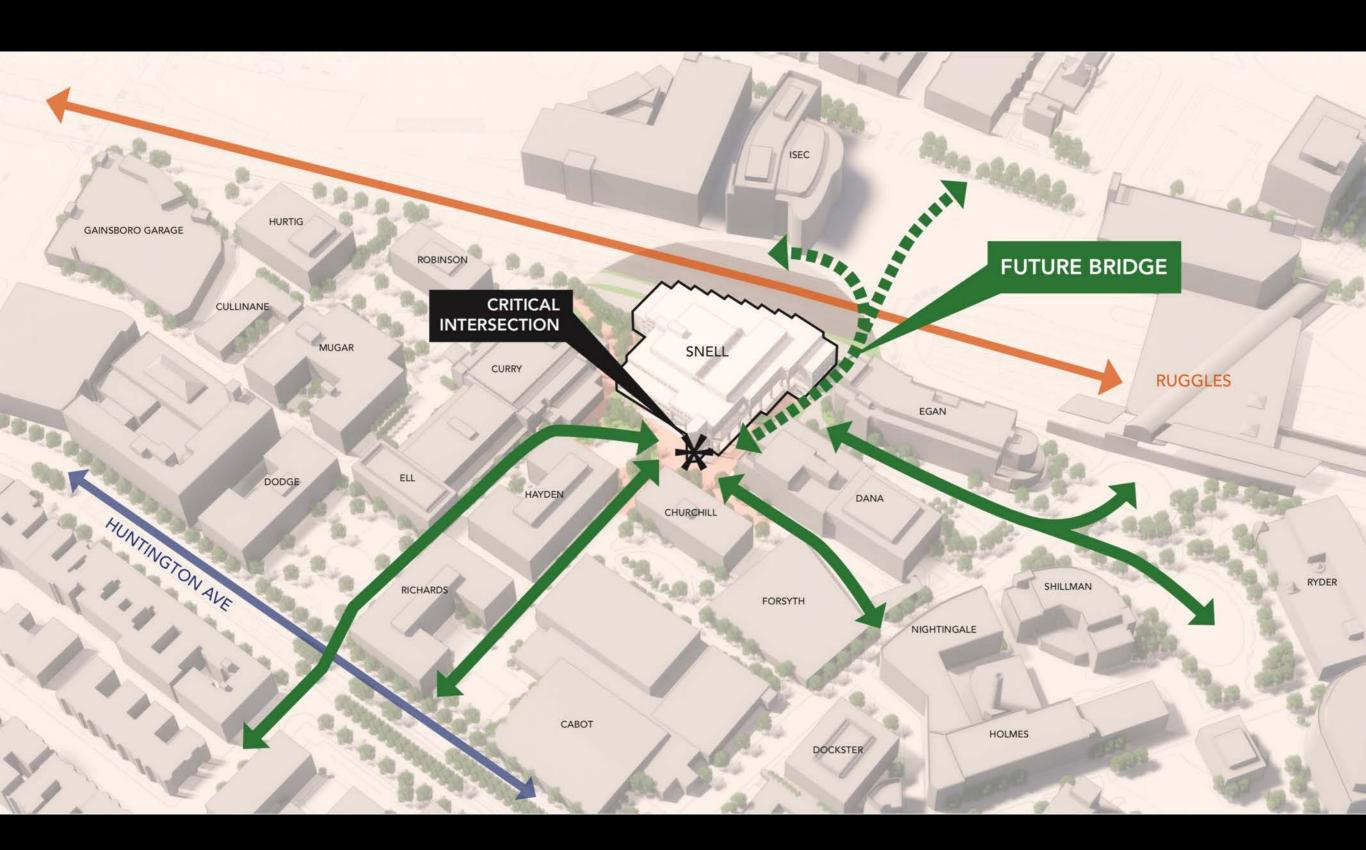
Digital Scholarship Spaces And Collaborative Intellectual Activity



Dan Cohen dancohen.org @dancohen







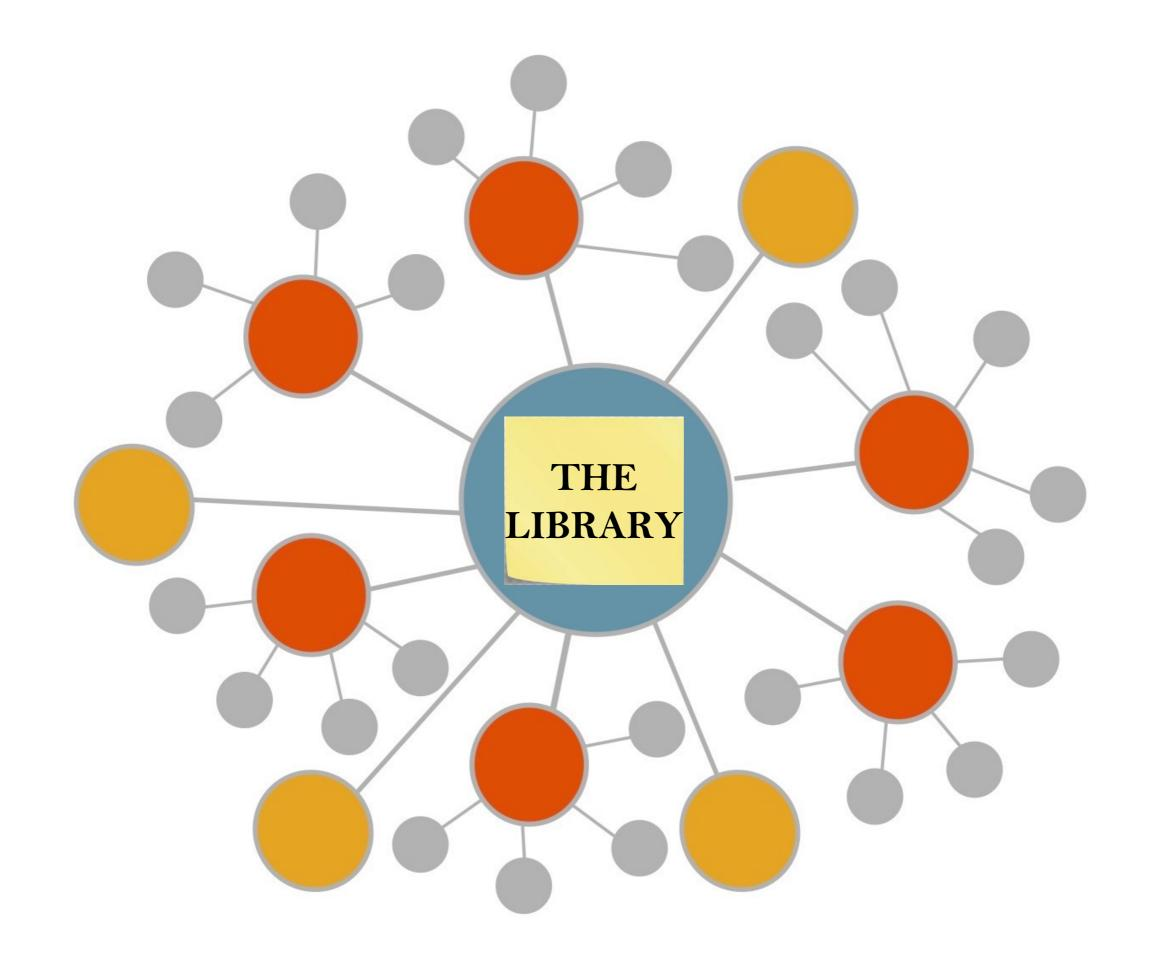













Northeastern University University Libraries

Digital Scholarship Group

HOME ABOUT PROJECTS RESEARCH SERVICES NEWS EVENTS CONTACT US

Welcome to the Digital Scholarship Group



The Digital Scholarship Group is part of Northeastern University Library's digital scholarship services, supporting digital modes of research, publication, and collaboration at Northeastern. We provide expertise, infrastructure, and strategic guidance for researchers and projects, and we offer a wealth of activities to help you get involved and learn more.

Find out here about our introductory and advanced workshops, our services and projects, and how to apply for support. Please contact us or schedule a consultation to learn more about how we can help. We look forward to working with you!

CALL FOR PROPOSALS

The 2017 CERES Exhibit Toolkit Call for Proposals is now open, including new classroom opportunities! Apply here!

GET INVOLVED!

- Join the NUDigital announcement and mailing list.
- Follow us on Twitter@NU_DSG
- Visit our DH Open Office Hours!

UPCOMING EVENTS

NULab Panel: Feminist
 Methods in Digital Spaces
 March 13 @ 10:30 am - 12:00 pm



Northeastern University

University Libraries

Library / Subject Guides / GIS and Data Visualization / Home

GIS and Data Visualization: Home

Search this Guide Search

Home GIS@Northeastern • GIS Datasets • Open Source GIS Tools DataVis@Northeastern DataVis Tools and Resources • GIS Visual Guides

GIS and Data Visualization at Snell Library

Data Analytics and Visualization Specialist



Questions about data visualization?

Please contact Steven Braun, the Data
Analytics and Visualization
Specialist, for further assistance.

Questions about data visualization or GIS?

Come to our walk-in office hours, open to students, faculty, and staff!

Wednesdays, 10 AM - 12 PM Thursdays, 1 - 3:30 PM Snell Library, Room 243

Can't make our office hours? Email us to schedule an appointment.

Note: GIS and Data Visualization Office Hours are canceled Wednesday, March 14 due to concurrent workshops held in the morning of that day. If you need further assistance, please email Steven or Bahare to set up an appointment.

GIS Specialist



Questions about GIS, spatial analysis, or digital mapping?

Diagon contact Debare Consis

The Northeastern University Libraries' Digital Scholarship Group is engaged in an intensive preliminary planning and design process for a new digital research initiative focused on the city of Boston. Generously funded by a planning grant from the Andrew W. Mellon Foundation, this design process involves the development of prototypes, design plans, and technical specifications that will guide the development of a full-scale suite of tools, data, and staff. The BRC is hosted at Northeastern but is designed to be a collaborative effort among many organizations in Boston—civic, research, teaching, and cultural heritage—with intensive planning devoted to developing institutional partnerships and fostering community engagement.



The planning phase focuses on a set of pilot projects that represent a range of disciplines, research questions, and data sources. Each pilot will develop a detailed specification and prototype that includes sample data, data analyses and visualizations, and usage scenarios that will in turn shape the horizons of the larger BRC.



In its full form, the Boston Research Center (BRC) will unify, for the first time, unique special collections related to Boston, data generated by the government, citizen groups, social media, digital modes of scholarship, and a wide array of researchers to offer scholars a seamless environment for studying the city's history, communities, and cultures.



The BRC will be a dynamic research center that will enable scholars and communities to generate and operate on an array of archival materials and data in new ways, to draw upon a wide range of digitized resources and data sets, and to analyze multiple sources together through new services. The BRC will connect research collections of images, maps, texts, audio and video files, as well as spatial, temporal, and statistical/numeric data collections.

Q



Search the DRS

Q Search

Northeastern University / University Library / Library Departments / Archives and Special Collections / Digital Collections / Boston Desegregation Project

Boston Desegregation Project > Collection

http://hdl.handle.net/2047/D20230953

O Recent Deposits

Creator List


















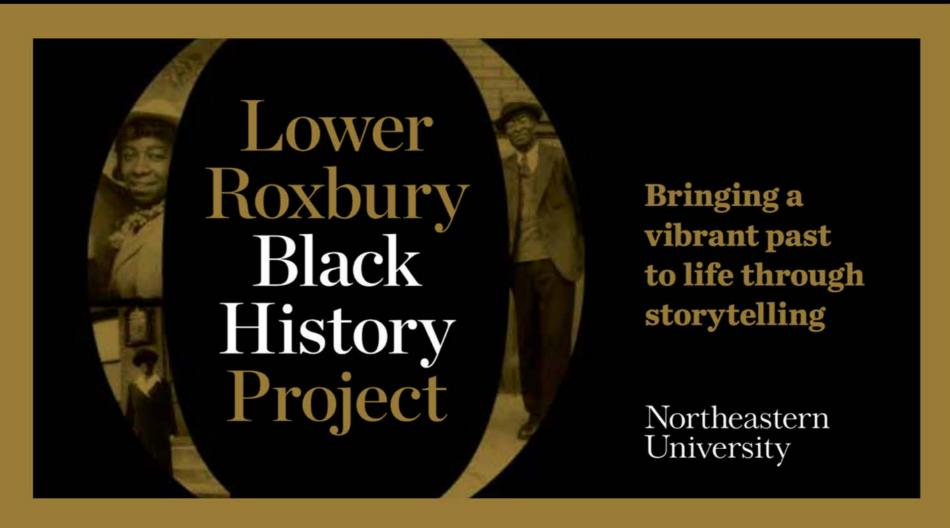
Northeastern University University Libraries

HOME EXPLORE → SEARCH ABOUT →

Part of Northeastern University's continued commitment to collecting, preserving, and providing access to the rich historical legacy of Roxbury, and the voices of its residents: past, present, and future.

Cared for by Northeastern University Libraries' Archives and Special Collections.

EXPLORE THE STORIES



This project was created using the CERES: Exhibit Toolkit with help from the Digital Scholarship Group at the Northeastern University Library.

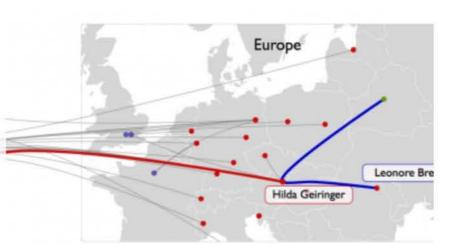


HOME ABOUT PROJECTS EVENTS NEWS TEACHING RESOURCES BLOG CONTACT

PROJECTS

REDISCOVERING THE REFUGEE SCHOLARS OF THE NAZI ERA

The Rediscovering the Refugee Scholars project is a research effort by Northeastern University faculty and graduate students Continue



Current Projects

Cycles of Conflict, a Century of Continuity: How Place Shaped the Women's Movement over One Hundred Years

The tension between social stability and social change is foundational to social science: society is constantly changing, yet institutions are slow to change. It is the intersection of these two dynamics that is ultimately responsible ...

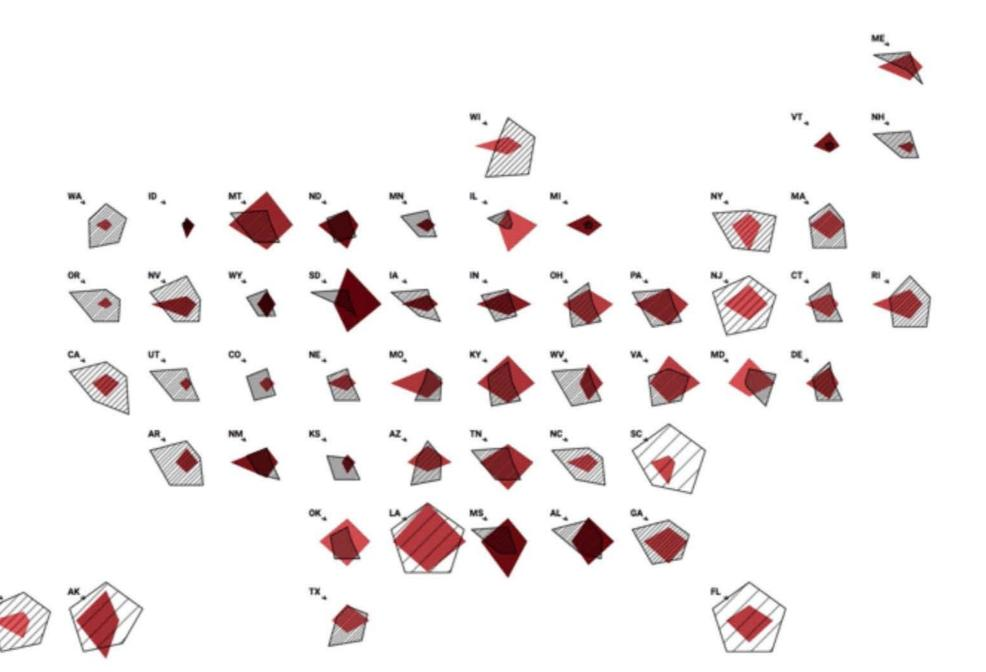
Read more...

The Birth of Boston

The Birth of Boston project is a partnership between faculty and graduate students in Northeastern's History department, working closely with the Massachusetts Historical Society on using materials from their collections to investigate how historical narratives ...

Read more...

Data Storytelling, Visualization, and Communication



About People Proje

Projects Publications

PhD Program

JOIN OUR TEAM

We are hiring faculty!

View jobs

Working to discover and inspire fundamentally new ways to measure, model, predict and visualize meaningful interactions and interconnectivity of social, physical and technological systems

FEATURED PUBLICATION

Springer

December 10, 2018

Charting the Next Pandemic: Modeling Infectious Disease Spreading in the Data Science Age

ARTICLE

How to fix democracy in the United States

News@Northeastern March 22, 2019

ARTICLE

Forecasting diseases can help fight epidemics. But how accurate can these predictions be?

News@Northeastern February 28, 2019

VIEW ALL NEWS



416 Huntington Avenue, Boston, MA 02115 | CRRJ@neu.edu | (617) 373-8243

Search...

Q

The Civil Rights and Restorative Justice Project

HOME READING ROOM THE HEADLIGHT MEDIA THE RED RECORD

'CASE WATCH' MAP EVENTS RESTORATIVE JUSTICE STAFF

ANNUAL REPORTS AFFILIATES DONATIONS CRRJ IN THE NEWS





The Reading Room is a space to explore documents in the CRRJ Burnham-Nobles Archive, and learn about the incredible stories of family members whose cases CRRJ has taken on. There are over 500 cases in the Archive, with the Reading Room being a small sample. The files contain government documents, photographs, interviews and interpretive essays about legal developments. The Headlight is the online blog of the Civil Rights and Restorative Justice (CRRJ) law clinic at Northeastern University School of Law in Boston, Massachusetts, featuring the most current work of the CRRJ Clinic.

The CRRJ Annual Reports page features annually authored year-end reports for the CRRJ law clinic as well as other publications from CRRJ.

READ CRRJ ANNUAL REPORTS

READ THE HEADLIGHT

ENTER THE READING ROOM

"The Neighborhood"

